

The most flexible way to divide your desk.



Desk dividers have always been missing something. Some were acoustic, some were writable, some were tackable, some were magnetic, and some were repositionable. But none were everything. Well, until now.

Meet Parallel. It's everything.

WAIT, I DON'T SEE HOLES. **HOW DO THE PANELS ATTACH?**

Magnets! With magnets embedded in the acoustic core, Parallel panels attach without any drilling or screwing. With no power tools needed, repositioning the panels is as simple as sliding them along their bracket's axis!

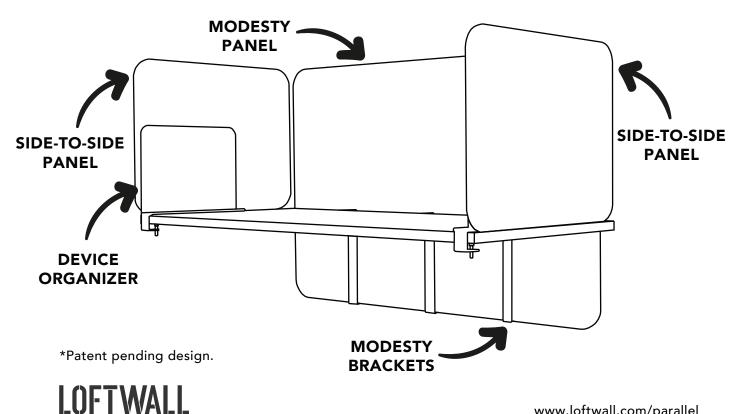




HOW CAN IT BE ACOUSTIC, **TACKABLE, AND MAGNETIC?**

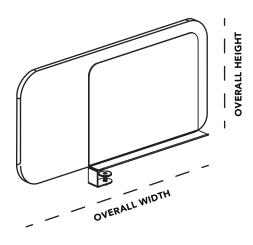
And writable! Don't forget that. How we do it though? Design. Our 0.75" thick acoustic panels are strong enough to absorb noise but soft enough to be punctured by a thumbtack. And for a final touch, we coat our steel brackets in a dry erase finish. Come on, you know that's slick.

THE BREAKDOWN

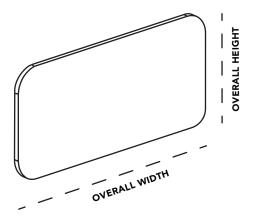


SIDE-TO-SIDE

INTERIOR VIEW



EXTERIOR VIEW



MODEL NAME	Low Height Side-to-Side	Full Height Side-to-Side			
DESIGNED FOR	Any worksurface				
OVERALL HEIGHT	15″	24″			
OVERALL WIDTH	30″	30″			
HEIGHT ABOVE WORKSURFACE	15″	24″			

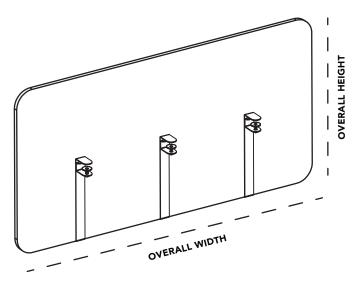
COOL DESIGN FEATURE:

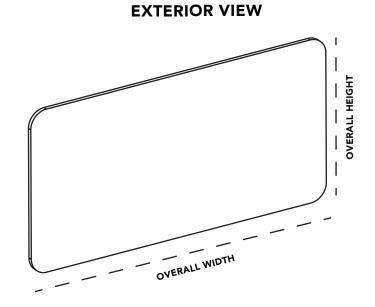
In addition to having a dry erase finish, our bracket was designed to be a device organizer. Whether you need to jump on a quick FaceTime or just want to see who's texting you, your device is ergonomically angled and easily accessible.



MODESTY

INTERIOR VIEW





MODEL NAME	Low Height 48″ Modesty	Full Height 48″ Modesty	Low Height 60″ Modesty	Full Height 60″ Modesty	Low Height 72″ Modesty	Full Height 72″ Modesty
DESIGNED FOR	48″ Wide W	orksurfaces/	60″ Wide W	orksurfaces/	72″ Wide W	/orksurfaces
OVERALL HEIGHT	30″	39″	30″	39"	30″	39″
OVERALL WIDTH	46″	46″	57″	57″	70″	70″
HEIGHT ABOVE WORKSURFACE	15″	24″	15″	24″	15″	24″

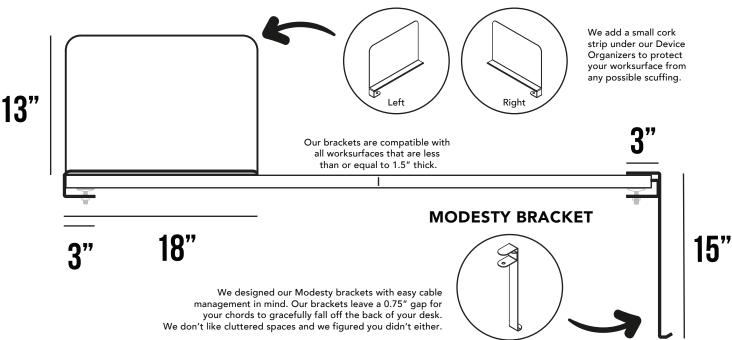


LOFTWALL

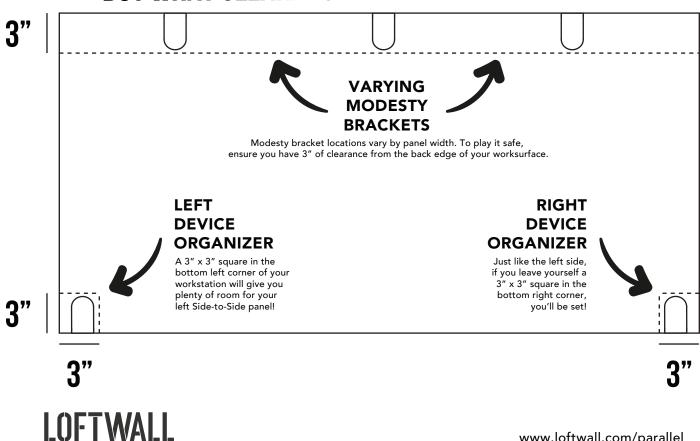
www.loftwall.com/parallel

THE HARDWARE





"BUT WHAT CLEARANCE DO I NEED UNDER MY DESK?"



THE FINISHES

ACOUSTIC CORE

OPTIONAL EXTERIOR FELT



Marble core with Light Grey felt

Marble core with Almost White felt

Charcoal core with Light Grey felt


LOFTWALL

the panel is reversible, so the felt can be on the inside or outside. www.loftwall.com/parallel

* The felt option is offered on one side only, but remember because of the magnets

Charcoal core with Almost White felt





LOFTWALL

www.loftwall.com/parallel Designed in partnership with KEM STUDIO







www.loftwall.com/parallel Designed in partnership with KEM STUDIO