

LOFTWALL, INC. ACOUSTICAL PERFORMANCE TEST REPORT

SCOPE OF WORK

ASTM C423 SOUND ABSORPTION TESTING ON BONDED PET, BUFFER WALL DIVIDER

REPORT NUMBER

Q3732.01-113-11-R0

TEST DATE

09/05/23

ISSUE DATE

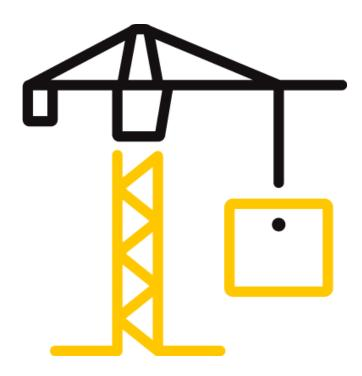
10/19/23

PAGES

10

DOCUMENT CONTROL NUMBER

RT-R-AMER-Test-2755 (09/05/23) © 2017 INTERTEK





Telephone: 717-764-7700 Facsimile: 717-764-4129 www.intertek.com/building

TEST REPORT FOR LOFTWALL, INC.

Report No.: Q3732.01-113-11-R0

Date: 10/19/23

REPORT ISSUED TO

LOFTWALL, INC.

2617 North Great Southwest Parkway, Suite 100 Grand Prairie, Texas 75050

SECTION 1

SCOPE

Architectural Testing, Inc. (an Intertek company) dba Intertek Building & Construction (B&C) was contracted by LOFTwall, Inc. to perform a sound absorption test. Results obtained are tested values and were secured by using the designated test methods. The complete test data is included herein. The client provided the test specimen. All measurements were conducted in the HT test chambers at Intertek B&C located in York, Pennsylvania.

This report does not constitute certification of this product nor an opinion or endorsement by this laboratory. Intertek B&C will service this report for the entire test record retention period. The test record retention period ends four years after the test date. Test records, such as detailed drawings, datasheets, representative samples of test specimens, or other pertinent project documentation, will be retained for the entire test record retention period.

Unless differently required, Intertek reports apply the "Simple Acceptance" rule, also called "Shared Risk approach," of ILAC-G8:09/2019, Guidelines on Decision Rules and Statements of Conformity.

For INTERTEK B&C:

Zachary P. Golden Kurt A. Golden **COMPLETED BY: REVIEWED BY:** Technician Team Leader Manager **Acoustical Testing** TITLE: **Acoustical Testing** TITLE: **SIGNATURE: SIGNATURE:** 10/19/23 10/19/23 DATE: DATE:

ZPG:jmcs

This report is for the exclusive use of Intertek's Client and is provided pursuant to the agreement between Intertek and its Client. Intertek's responsibility and liability are limited to the terms and conditions of the agreement. Intertek assumes no liability to any party, other than to the Client in accordance with the agreement, for any loss, expense or damage occasioned by the use of this report. Only the Client is authorized to permit copying or distribution of this report and then only in its entirety. Any use of the Intertek name or one of its marks for the sale or advertisement of the tested material, product or service must first be approved in writing by Intertek. The observations and test results in this report are relevant only to the sample(s) tested. This report by itself does not imply that the material, product, or service is or has ever been under an Intertek certification program.





Telephone: 717-764-7700 Facsimile: 717-764-4129 www.intertek.com/building

TEST REPORT FOR LOFTWALL, INC.

Report No.: Q3732.01-113-11-R0

Date: 10/19/23

SECTION 2

SUMMARY OF TEST RESULTS

SERIES/MOD	EL	Bonded PET						
SAMPLE TYP	E	Buffer Wa	Buffer Wall Divider					
MOUNTING	TYPE	Туре К						
DATA FILE	-	TAVE SOUND ABSORPTION COEFFICIENTS AT THE E BAND FREQUENCIES			NRC	SAA		
NO.	125	250 500 1000 2000 4000						
Q3732.01A	0.36	0.41	0.50	0.65	0.79	0.98	0.60	0.60

SECTION 3

TEST METHODS

The specimens were evaluated in accordance with the following:

ASTM C423-23, Standard Test Method for Sound Absorption and Sound Absorption Coefficients by the Reverberation Room Method

ASTM E795-23, Standard Practices for Mounting Test Specimens During Sound Absorption Tests

SECTION 4

SPECIMEN MOUNTING

For the Type K mounting, the test specimen was assembled on a LOFTwall, Inc. metal frame and was able to stand up independently on the floor of the reverberation room.



Telephone: 717-764-7700 Facsimile: 717-764-4129 www.intertek.com/building

TEST REPORT FOR LOFTWALL, INC.

Report No.: Q3732.01-113-11-R0

Date: 10/19/23

SECTION 5

EQUIPMENT

The equipment listed below meets the requirements of the test methods stated in Section 3 of this report.

INSTRUMENT	MANUFACTURER	MODEL	DESCRIPTION	ASSET#	CAL DATE
2-Channel Analog Input	National Instruments	NI-9250	2-Channel Analog Input	INT02674	09/22
2-Channel Analog Input	National Instruments	NI-9250	2-Channel Analog Input	INT02675	09/22
2-Channel Analog Input	National Instruments	NI-9250	2-Channel Analog Input	INT02676	09/22
Receive Room Microphone	PCB Piezotronics	378C20	Microphone and Preamplifier	65969	03/23
Receive Room Microphone	PCB Piezotronics	378B20	Microphone and Preamplifier	64908	01/23
Receive Room Microphone	PCB Piezotronics	378C20	Microphone and Preamplifier	INT03436	04/23
Receive Room Microphone	PCB Piezotronics	378B20	Microphone and Preamplifier	64907	01/23
Receive Room Microphone	PCB Piezotronics	378B20	Microphone and Preamplifier	63745	07/23
Receive Room Environmental Indicator	Comet	T7510	Receive Room	64914	03/23
Microphone Calibrator	Norsonic	Nor 1255	Acoustical Calibrator	INT03566	06/23

st-Note: The calibration frequency for this equipment is every two years per the manufacturer's recommendation.

TEST CHAMBER

	VOLUME	DESCRIPTION
RECEIVE ROOM	234 m³	Rotating vane and stationary diffusers
		Temperature and humidity controlled
		Isolation pads under the floor

SECTION 6

LIST OF OFFICIAL OBSERVERS

NAME	COMPANY
Zachary P. Golden	Intertek B&C



Telephone: 717-764-7700 Facsimile: 717-764-4129 www.intertek.com/building

TEST REPORT FOR LOFTWALL, INC.

Report No.: Q3732.01-113-11-R0

Date: 10/19/23

SECTION 7

TEST PROCEDURE

The sensitivity of the microphones was checked before measurements were conducted. Empty room sound absorption measurements were conducted before the specimen was installed. Full room sound absorption measurements were conducted after the specimen was installed.

For the empty and full room measurements, ten decay measurements were conducted at each of the five microphone positions. Data was obtained at 1/3 octave band frequencies ranging from 80 to 5000 hertz. The air temperature and relative humidity conditions were monitored and recorded during the measurements.

Intertek B&C will store samples of test specimens for four years.

SECTION 8

TEST CALCULATIONS

The Sound Absorption Coefficient is the full room absorption minus the empty room absorption divided by the area of the sample in m². The Sound Absorption Coefficient is dimensionless.

The Noise Reduction Coefficient (NRC) rating is the arithmetic average of the sound absorption coefficients at 250, 500, 1000 and 2000 hertz. The average is rounded to the nearest multiple of 0.05.

The Sound Absorption Average (SAA) rating is the arithmetic average of the sound absorption coefficients at frequencies ranging from 200 to 2500 hertz. The average is rounded to the nearest multiple of 0.01.



Telephone: 717-764-7700 Facsimile: 717-764-4129 www.intertek.com/building

TEST REPORT FOR LOFTWALL, INC.

Report No.: Q3732.01-113-11-R0

Date: 10/19/23

SECTION 9

TEST SPECIMEN DESCRIPTION

SERIES/MODEL	Bonded PET
SAMPLE TYPE	Buffer Wall Divider
MOUNTING TYPE	Type K

Two, 0.99 m by 1.73 m (39" by 68-1/8"), panels were assembled on a LOFTwall, Inc. metal frame.

The total weight of the specimen was 18.89 kg (41.64 lbs).

DESCRIPTION	THICKNESS	DENSITY	WEIGHT
Bonded PET (x2)	8.89 mm	219.35 kg/m³	1.95 kg/m ²
Buffer Wall Divider	0.35"	13.71 lbs/ft³	0.40 lbs/ft ²

Photographs are included in Section 11.

The client did not supply a report drawing of the test specimen.



Telephone: 717-764-7700 Facsimile: 717-764-4129 www.intertek.com/building

TEST REPORT FOR LOFTWALL, INC.

Report No.: Q3732.01-113-11-R0

Date: 10/19/23

SECTION 10

TEST RESULTS

Q3732.01A DATA

TECHNICIAN	Zachary P. Golden			
SPECIMEN AREA	5.86 m ²			
MOUNTING TYPE	K			

	EMPTY	FULL
TEMP °C	22.3	22.0
RH %	51	48
B.P. (mb)	999	999

FREQ	EMPTY ROOM	FULL ROOM	ABSORPTION	
	ABSORPTION	ABSORPTION	COEFFICIENT	
(Hz)	(m ²)	(m ²)		
80	6.25	7.38	0.16	
100	6.41	8.73	0.34	
125	5.70	8.15	0.36	
160	5.03	7.29	0.33	
200	5.39	7.96	0.37	
250	5.71	8.49	0.41	
315	5.35	8.40	0.45	
400	5.15	8.45	0.48	
500	5.05	8.45	0.50	
630	5.01	8.86	0.56	
800	5.26	9.39	0.60	
1000	5.14	9.56	0.65	
1250	5.32	10.25	0.72	
1600	5.36	10.66	0.77	
2000	5.31	10.75	0.79	
2500	5.69	12.05	0.93	
3150	6.33	12.69	0.93	
4000	6.88	13.62	0.98	
5000	7.30	14.39	1.03	

NRC RATING	0.60	(Noise Reduction Coefficient)
SAA RATING	0.60	(Sound Absorption Average)

Notes:

1) The NRC rating is the arithmetic average of the sound absorption coefficients at 250, 500, 1000, and 2000 hertz. The average is rounded to the nearest multiple of 0.05.

2) The SAA rating is the arithmetic average of the sound absorption coefficients at the frequencies ranging from 200 to 2500 hertz. The average is rounded to the nearest multiple of 0.01.



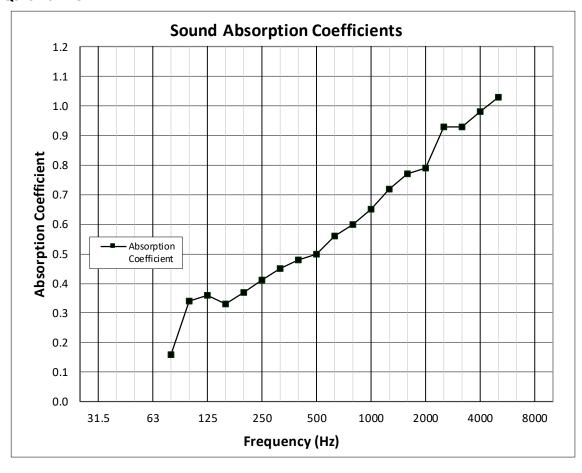
Telephone: 717-764-7700 Facsimile: 717-764-4129 www.intertek.com/building

TEST REPORT FOR LOFTWALL, INC.

Report No.: Q3732.01-113-11-R0

Date: 10/19/23

Q3732.01A GRAPH





Telephone: 717-764-7700 Facsimile: 717-764-4129 www.intertek.com/building

TEST REPORT FOR LOFTWALL, INC.

Report No.: Q3732.01-113-11-R0

Date: 10/19/23

SECTION 11

PHOTOGRAPHS



Photo No. 1 View of Installed Test Specimen




Photo No. 2 Side View of Test Specimen



Telephone: 717-764-7700 Facsimile: 717-764-4129 www.intertek.com/building

TEST REPORT FOR LOFTWALL, INC.

Report No.: Q3732.01-113-11-R0

Date: 10/19/23

SECTION 12

REVISION LOG

REVISION #	DATE	PAGES	REVISION
0	10/19/23	N/A	Original Report Issue